## **Plastic Coated Copper Tube Installation Guide**



Make circular incision in plastic cover



Remove the cut plastic from the end of the tube



Make the incision in plastic along tube



Peel back the plastic cover carefully



Secure the spliced plastic cover with tape



Clean tube and fitting with a suitable abrasive pad



Apply Flux



Connect tube and fitting



Wrap exposed plastic with a damp cloth



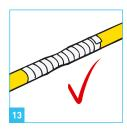
Heat with blow lamp



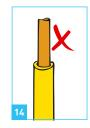
When cooled remove damp cloth and re-position plastic



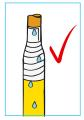
Secure with tape



The finished joint







Exposed ends should be sealed with tape

